

# Ultra Low Profile 0805 Balun 50Ω to 100Ω Balanced

#### **Description**

The BD1631J50100AHF is a low profile sub-miniature balanced to unbalanced transformer designed for differential inputs and output locations on next generation wireless chipsets in an easy to use surface mount package covering 802.11b+g+n, GSM, DCS, PCS and UMTS. The BD1631J50100AHF is ideal for high volume manufacturing and is higher performance than traditional ceramic and lumped element baluns. The BD1631J50100AHF has an unbalanced port impedance of  $50\Omega$  and a  $100\Omega$  balanced port impedance\*. This transformation enables single ended signals to be applied to differential ports on modern semiconductors. The output ports have equal amplitude (-3dB) with 180 degree phase differential. The BD1631J50100AHF is available on tape and reel for pick and place high volume manufacturing.

**Detailed Electrical Specifications\*:** Specifications subject to change without notice.

Features:		Mi						
• 1.6 – 3.1 GHz	Parameter	n.	Тур.	Max	Min.	Тур.	Max	Unit
0.7mm Height Profile	Frequency	2.0		2.5	1.6		3.1	GHz
• 50 Ohm to 2 x 50 Ohm	Unbalanced Port Imp.		50			50		Ω
• 802.11 b & g +n Compliant	Balanced Port Imp.**		100			100		Ω
<ul><li>Low Insertion Loss</li><li>DCS, PCS &amp; UMTS</li></ul>	Return Loss	14	17		10	13		dB
Compliant	Insertion Loss***		0.6	0.8		0.7	1.0	dB
• Input to Output DC Isolation	Amplitude Balance		0.15	0.6		0.7	1.0	dB

**Surface Mountable** 

Tape & Reel

**Non-conductive Surface** 

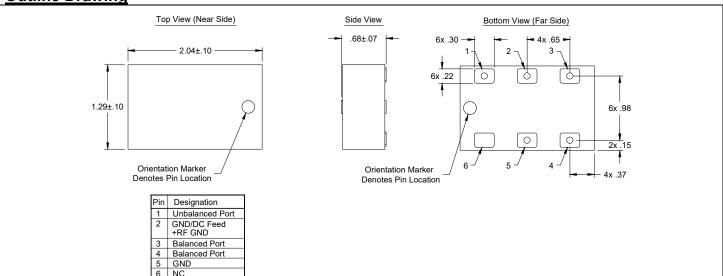
**RoHS Compliant** 

**Halogen Free** 

	ROOM (25°C)						
	Mi						
Parameter	n.	Тур.	Max	Min.	Тур.	Max	Unit
Frequency	2.0		2.5	1.6		3.1	GHz
Unbalanced Port Imp.		50			50		Ω
Balanced Port Imp.**		100			100		Ω
Return Loss	14	17		10	13		dB
Insertion Loss***		0.6	0.8		0.7	1.0	dB
Amplitude Balance		0.15	0.6		0.7	1.0	dB
Phase Balance		2.3	4.8		2.3	4.8	Degrees
Power Handling @85°C			0.8			0.8	Watts
Power Handling @105°C			0.5			0.5	Watts
Operating Temperature	-55		+140	-55		+140	°C

<sup>\*</sup> Insertion Loss stated at room temperature (Insertion Loss is approximately 0.1 dB higher at +85 °C)

#### **Outline Drawing**



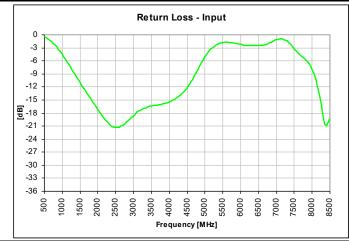


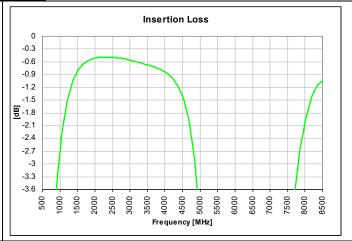
Visit us at www.anaren.com USA/Canada: (315) 233-5510 Toll Free: (833) 389-6402 Europe: +44 2392-232392

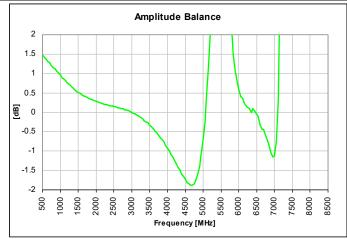
+86 512 62749282 Asia:

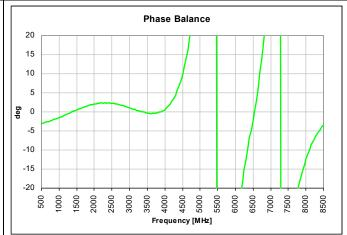


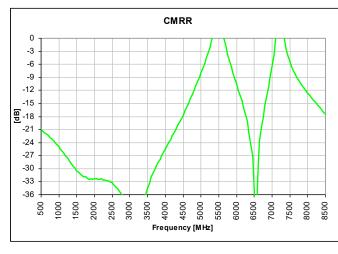
# Typical Broadband Performance: 500 MHz to 8500 MHz.











USA/Canada: Toll Free: Europe: Asia:

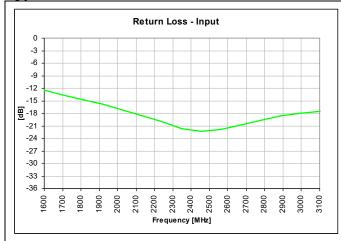
(315) 233-5510 (833) 389-6402 +44 2392-232392 +86 512 62749282

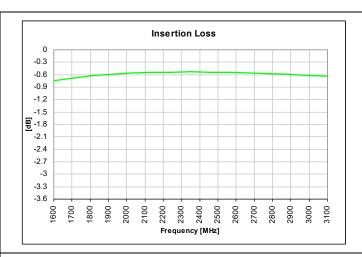


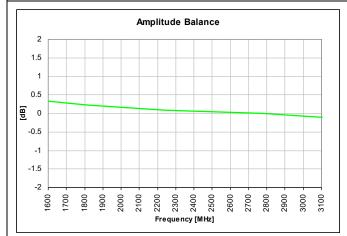
Rev M

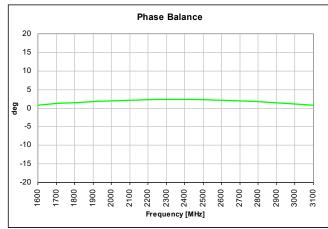


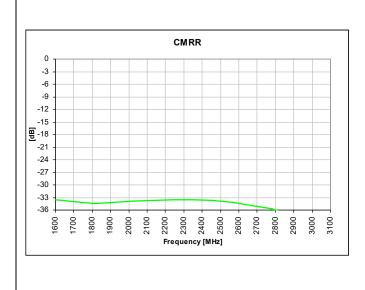
## Typical Performance: 1600 MHz to 3100 MHz

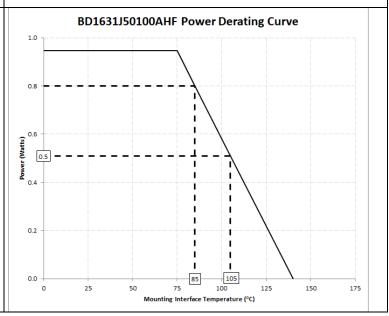












# **Model BD1631J50100AHF**

Rev M

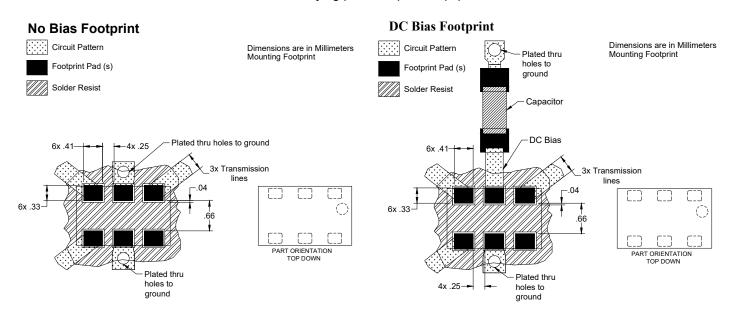


#### **Mounting Configuration:**

In order for Xinger surface mount components to work optimally, the proper impedance transmission lines must be used to connect to the RF ports. If this condition is not satisfied, insertion loss, Isolation and VSWR may not meet published specifications.

All of the Xinger components are constructed from organic PTFE based composites which possess excellent electrical and mechanical stability. Xinger components are compliant to a variety of ROHS and Green standards and ready for Pb-free soldering processes. Pads are Gold plated with a Nickel barrier.

An example of the PCB footprint used in the testing of these parts is shown below. An example of a DC-biased footprint is also shown below. In specific designs, the transmission line widths need to be adjusted to the unique dielectric coefficients and thicknesses as well as varying pick and place equipment tolerances.





USA/Canada: Toll Free: Europe:

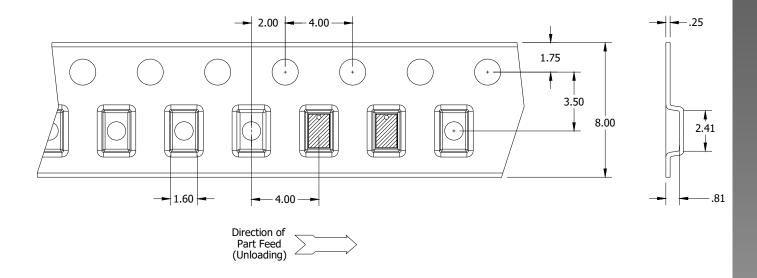
Asia:

(315) 233-5510 (833) 389-6402 +44 2392-232392 +86 512 62749282



### **Packaging and Ordering Information**

Parts are available in reel and are packaged per EIA 481-D. Parts are oriented in tape and reel as shown below. Minimum order quantities are 4000 per reel.



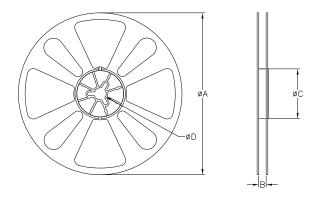


TABLE 1						
QUANTITY/REEL	REEL DIMENSIONS mm					
	ØA	177.80				
4000	В	8.00				
	ΦC	50.80				
	ØD	13.00				