

# **Technical data sheet** Throughbeam photoelectric sensor

Part no.: 50117930

LE28/4P-M12



### Contents

- Technical data
- Dimensioned drawings
- Electrical connection
- Diagrams
- Operation and display
- Suitable transmitters
- Part number code
- Notes
- Further information
- Accessories







### **Technical data**



#### Basic data

Series	28
Operating principle	Throughbeam principle
Device type	Receiver

### **Optical data**

Operating range	Guaranteed operating range
Operating range	0 10 m
Operating range limit	Typical operating range
Operating range limit	0 15 m

### **Electrical data**

Protective circuit	Polarity reversal protection
	Short circuit protected
Performance data	
Supply voltage U <sub>B</sub>	10 30 V, DC, Incl. residual ripple
Residual ripple	0 15 %, From U <sub>B</sub>

0 ... 15 mA

### **Outputs**

Number of digital switching outputs 2 Piece(s)

### **Switching outputs**

Open-circuit current

Voltage type	DC
Switching current, max.	100 mA
Switching voltage	high: ≥(U <sub>B</sub> -2.5V)
	low: ≤2.5V

### Switching output 1

Assignment	Connection 1, pin 4	
Switching element	Transistor, PNP	
Switching principle	Light switching	

### Switching output 2

Switching output 2		
Assignment	Connection 1, pin 2	
Switching element	Transistor, PNP	
Switching principle	Dark switching	

### **Timing**

Switching frequency	500 Hz
Response time	1 ms
Readiness delay	300 ms

Connection 1	
Function	Signal OUT
	Voltage supply

Type of connection	Connector
Thread size	M12
Туре	Male
Material	Plastic
No. of pins	4 -pin
Encoding	A coded

### **Mechanical data**

Dimension (W x H x L)	15 mm x 46.5 mm
Thread size	M18
Length	31.8 mm
Housing material	Plastic, ABS
Lens cover material	Plastic
Net weight	25 g
Housing color	Black
	Red

### **Operation and display**

Type of display	LED
Number of LEDs	2 Piece(s)

### **Environmental data**

Ambient temperature, operation	-40 60 °C	
Ambient temperature, storage	-40 70 °C	

#### Certifications

Degree of protection	IP 67
Protection class	III
Certifications	c UL US
Standards applied	IEC 60947-5-2

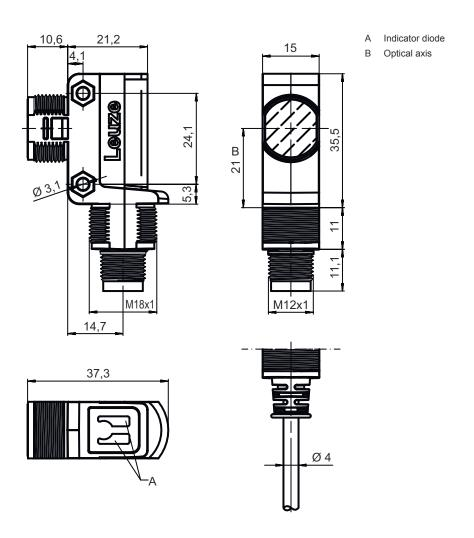
### Classification

Customs tariff number	85365019	
eCI@ss 8.0	27270901	
eCI@ss 9.0	27270901	
ETIM 5.0	EC002716	
ETIM 6.0	FC002716	

# **Dimensioned drawings**

Leuze

All dimensions in millimeters

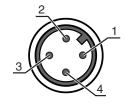


### **Electrical connection**

### **Connection 1**

Function	Signal OUT
	Voltage supply
Type of connection	Connector
Thread size	M12
Туре	Male
Material	Plastic
No. of pins	4 -pin
Encoding	A-coded

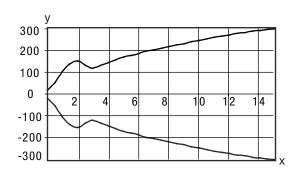
Pin	Pin assignment
1	V+
2	OUT 2
3	GND
4	OUT 1



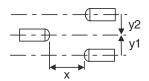
### **Diagrams**



### Typ. response behavior



- Distance [m]
- Misalignment [mm]



# **Operation and display**

LED	Display	Meaning
1	Green, continuous light	Operational readiness
2	Yellow, continuous light	Light path free
	Yellow, flashing	No function reserve

### Suitable transmitters

Part no.	Designation	Article	Description
50117928	LS28/9D-M12	Throughbeam photoelectric sensor transmitter	Operating range limit: 0 15 m Light source: LED, Red Supply voltage: DC Deactivation inputs: 2 Piece(s) Connection: Connector, M12, Plastic, 4 -pin Special design: Deactivation input

### Part number code

Part designation: AAA28d.E/ ff-hh

AAA28	Operating principle / construction LS28: throughbeam photoelectric sensor transmitter LE28: throughbeam photoelectric sensor receiver ET28: energetic diffuse reflection sensor FT28: diffuse reflection sensor with fading PRK28: retro-reflective photoelectric sensor with polarization filter
d	Light type n/a: red light I: infrared light
E	Equipment 3: teach-in via button

### Part number code



ff	Switching output / function / OUT1OUT2 (OUT1 = pin 4, OUT2 = pin 2) 2: NPN transistor output, light switching N: NPN transistor output, dark switching 4: PNP transistor output, light switching P: PNP transistor output, dark switching D: deactivation input (deactivation with low signal) 9: deactivation input (deactivation with high signal)
hh	n/a: cable, standard length 2000 mm, 4-wire 200-M12: cable, length 200 mm with M12 connector, 4-pin, axial (plug)

### Note



🖔 A list with all available device types can be found on the Leuze website at www.leuze.com.

### **Notes**



### Observe intended use!



- \$ This product is not a safety sensor and is not intended as personnel protection.

### For UL applications:



- ♥ For UL applications, use is only permitted in Class 2 circuits in accordance with the NEC (National Electric Code).
- 🖖 These proximity switches shall be used with UL Listed Cable assemblies rated 30V, 0.5A min, in the field installation, or equivalent (categories: CYJV/ CYJV7 or PVVA/PVVA7)

### **Further information**

• Sum of the output currents for both outputs, 50 mA for ambient temperatures > 40 °C

### **Accessories**

# Connection technology - Connection cables

Part no.	Designation	Article	Description
50130652	KD U-M12-4A-V1- 050	Connection cable	Connection 1: Connector, M12, Axial, Female, A-coded, 4 -pin Connection 2: Open end Shielded: No Cable length: 5,000 mm Sheathing material: PVC

### **Accessories**



Part no.	Designation	Article	Description
50130690	KD U-M12-4W-V1- 050	Connection cable	Connection 1: Connector, M12, Angled, Female, A-coded, 4 -pin Connection 2: Open end Shielded: No Cable length: 5,000 mm Sheathing material: PVC

# Mounting technology - Mounting brackets

	Part no.	Designation	Article	Description
44444	50124651	BT 205M-10SET	Mounting device set	Design of mounting device: Angle, L-shape Fastening, at system: Through-hole mounting Mounting bracket, at device: Screw type Type of mounting device: Rigid Material: Metal

# Mounting technology - Rod mounts

· ·	Part no.	Designation	Article	Description
	50117255	BTU 200M-D12	Mounting system	Design of mounting device: Mounting system Fastening, at system: For 12 mm rod, Sheet-metal mounting Mounting bracket, at device: Screw type, Suited for M3 screws Type of mounting device: Clampable, Adjustable, Turning, 360° Material: Metal
Offi	50117490	BTU D18M-D12	Mounting system	Design of mounting device: Mounting system Fastening, at system: Through-hole mounting Mounting bracket, at device: Screw type Type of mounting device: Clampable, Adjustable, Turning, 360° Material: Metal

### Note



🖔 A list with all available accessories can be found on the Leuze website in the Download tab of the article detailed page.