



(1.27 mm) .050" PITCH • SMT/THROUGH-HOLE SOCKET



NO. PINS PER ROW

LEAD STYLE

PLATING OPTION

ROW OPTION

OPTIONS

03, 04, 06, 08 (SFM only)

05, 07, 10, 15, 20, 25, 30, 35, 40, 45, 50 (Standard sizes)

-02= Tiger Eye

-01, -03 = Tiger Eye[™] Contact (BeCu) Contact (BeCu) -L1, -L3 = Low Insertion Force

Tiger Eye

Contact (BeCu)

_T1

= Tiger Eye™

LITE Contact

(Phosphor

Bronze)

(Surface Mount) (Through-hole)

-L2 = Low Insertion Force Tiger Eye™ Contact (BeCu)

-T2 = Tiger Eye™ LITE Contact (Phosphor Bronze)

-L = 10 μ" (0.25 μm) Gold on contact, Matte

(Call Samtec plating option)

-S = Single Row (SFM only)

-D = Double Row

-SH = Single Horizontal (05 thru 30 positions only) (SFM only) (Lead style –02 only)

-DH = Double Horizontal (05 thru 30 positions only) (SFM only) (Lead style -02 only)

Specify only A, LC or DS (Not available with –DH, –SH)

-A = Alignment Pin

-LC = Locking Clip (Manual placement required)

-DS = Dual Screw Down for (1.60 mm) .062" PCB (05 thru 40 positions only) (Lead styles –01 –02 & –03 only) (Requires -D

row option) (Not available with SFML) (Mates with TFM-DS option) (Not available with -A, -LC, -K, -P, -XR)

Specify only –K or –P (Lead styles –02, –L2, –T2 only)

-K = Polyimide film Pick & Place Pad (Not available with -DH, -SH)

= Plastic Pick & Place Pad (Not available with -DH, -SH)

Specify –TR or -FR last; Required for -DH & -SH. (Lead styles –02, –L2 & –T2 only)

> -TR = Tape & Reel

-FR = Full Reel Tape & Reel (must order max quantity per reel; contact Samtec for quantity breaks)

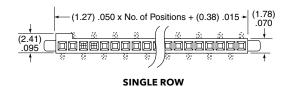
SFM

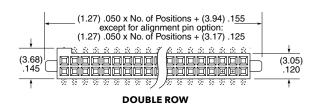
Board Mates: TFM

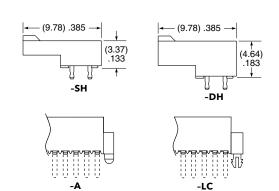
Cable Mates: TFSD, TFSS

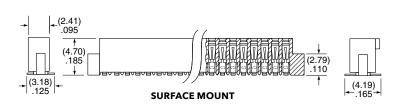
SFML Board Mates:

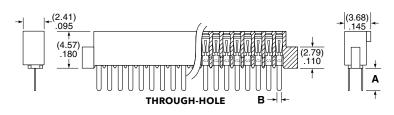












(3.68) 145 178)	(8.50)
(1.78) .070	₩-
	-DS

LEAD STYLE	Α	В
-01, -L1, -T1	(3.05) .120	(0.51) .020
-03, -L3	(1.91) .075	(0.41) .016

Note: Some lengths, styles and options are non-standard, non-returnable.

View complete specifications at: samtec.com?SFM & samtec.com?SFML